

Shock Absorber Yamaha FJR 1300 ABS YA 0560

Spare Parts List



Safety Precautions

Note!

The shock absorber is a very important part of the vehicle and will therefore affect the stability of the vehicle.

Read and make sure that you understand the information in this manual and the mounting instructions before you use this product. If you have any questions regarding installation or maintenance please contact your nearest Öhlins dealer.

Ohlins Racing AB can not be held responsible for any damage to the shock absorber, vehicle, other property or injury to persons, if the instructions for installing and maintenance are not followed exactly.

▲ Warning!

This product was developed and designed exclusively for a specific vehicle model and should only be installed on the intended vehicle model in its original condition as delivered from the vehicle manufacturer.

⚠ This product contains pressurized nitrogen gas (N²). Do not open, service or modify this product without proper education (authorized Öhlins dealer/distributor) or proper tools.

⚠ After installing this product, take a test ride at low speed to make sure that your vehicle has maintained its stability.

Mote!

When working on this product, always consult your Vehicle Service Manual.

This Manual should be considered as a part of the product and should therefore accompany the product throughout its life cycle.

Safety Symbols

In this manual, mounting instructions and other technical documents, important information concerning safety is distinguished by the following symbols:



The Safety Alert Symbol means: Warning! Your safety is involved.

▲ Warning!

The Warning Symbol means: Failure to follow warning instructions can result in severe or fatal injury to anyone working with, inspecting or using the shock absorber, or to bystanders.

Caution!

The Caution Symbol means: Special precautions must be taken to avoid damage to the shock absorber.

Note!

The Note Symbol indicates information that is important regarding procedures.

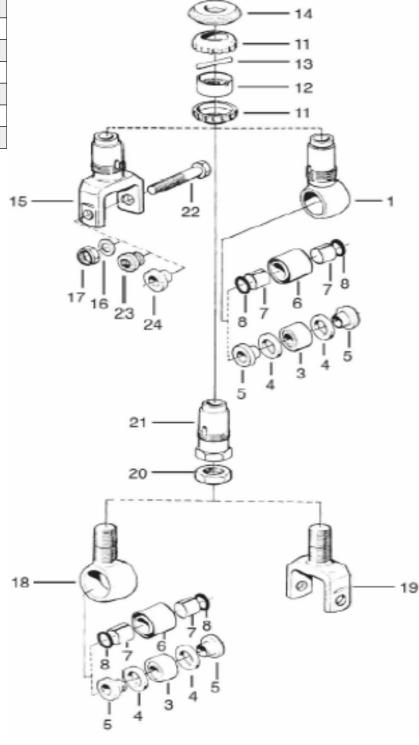
© Öhlins Racing AB. All rights reserved. Any reprinting or unauthorized use without the written permission of Öhlins Racing AB is prohibited. Printed in Sweden.

YA 0560 **SPARE PARTS LIST**

End eye

Fig.1

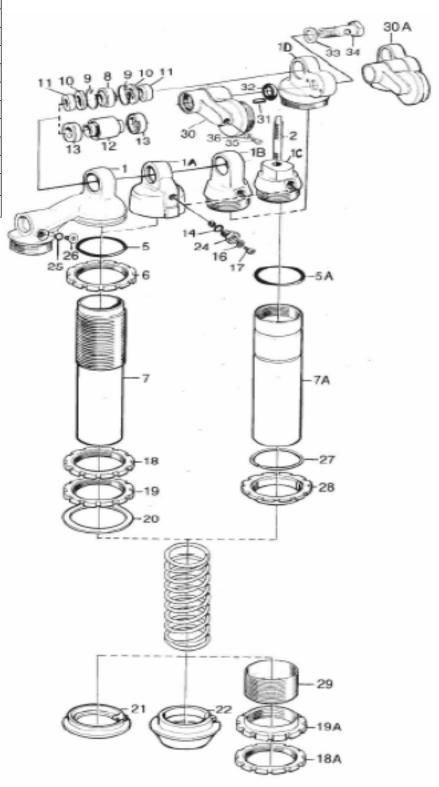
Pos	Part No.	Pcs	Description	Type/Remarks
1-11	01016-01	2	Seal rebound adjuster	
1-12	01128-01	1	Adjustment knob	
1-13	01030-01	1	Pin	
1-14	01017-01	1	Stop washer	
1-15	01052-03	1	Bracket	
1-17	01501-01	1	Lock nut	
1-22	00439-16	1	Screw	



SPARE PARTS LIST YA 0560

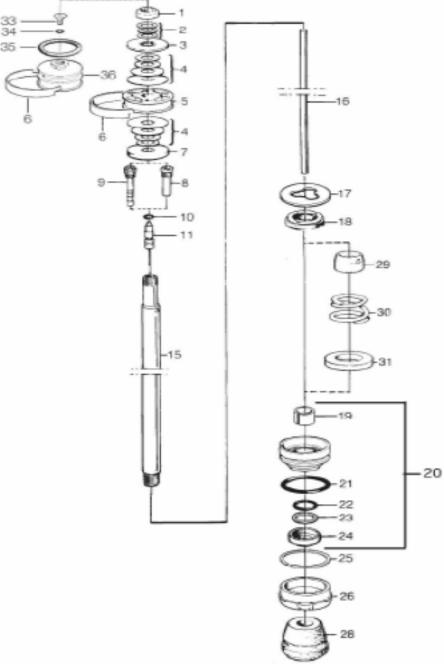
Pos Sticker "Öhlins" 00191-06 1 00196-01 Sticker "Warning" 1 2-1 00570-01 1 Cylinder head 2-5 00338-37 1 O-ring 2-7 04210-11 1 Cylinder tube 2-12 00809-01 Rubber bushing 1 2-13 00810-05 2 Spacer 2-14 00338-07 1 O-ring 2-16 00338-59 1 O-ring 2-17 01050-01 1 Screw 2-18 00532-01 1 Lock nut 00531-12 1 Spring platform 2-19 00543-01 Washer 2-20 1 1 Spring clip 2-22 00516-01 2-24 00603-03 1 Valve assy 01092-34 1 Spring

Fig.2 Cylinder head/tube



Shaft assy





Pos	Part No.	Pcs	Description	Type/Re- marks
3-1	00539-01	1	Lock nut	
3-2	00578-01	1	Washer	
3-3	00519-07	1	Washer	
3-4			Shims See spec.card	
3-5	01114-14	1	Piston	
3-6	00541-01	2	Piston ring	
3-7	00519-04	1	Valve stop	
3-8	05666-18	1	Shaft jet	
3-10	00338-14	1	O-ring	
3-11	05655-03	1	Adjustment needle	
3-15	05500-06	1	Shaft	
3-16	00566-29	1	Adjustment shaft	
3-17	01069-02	1	Spacer	
3-17	01069-03	1	Spacer	
3-18	03067-03	1	Stop rubber	
	04752-03	1	Washer	
3-19	01056-14	1	Bushing	
3-20	05129-09	1	Seal head assy	
3-21	00338-46	1	O-ring	
3-22	04717-03	1	Seal	
3-23	01032-23	1	Back up ring	
	04729-04	1	Shim	
3-24	01031-02	1	Scraper	
3-25	00575-01	1	Circlip	
3-26	01065-31	1	End cap	
3-28	00563-03	1	Bump rubber	
3-33	00382-01	1	Screw	
3-34	00338-01	1	O-ring	
3-35	00338-13	1	O-ring	
3-36	01005-01	1	Piston	

Your Öhlins retailer:



Öhlins Racing AB Box 722 SE-194 27, Upplands Väsby Sweden

Phone: +46 (0)8 590 025 00 Fax: +46 (0)8 590 025 80 www.ohlins.com





